



RAL 7000 F. ......01 RAL 6011 F. ........02 RAL 5012 F. .......04 RAL 7035 F. .........08



The lock on the door in figure **A** closes or opens the lower door in figure **B** at the same time

### SUPPLEMENTARY PARTS =

Spare key. Always indicate the number on the cylinder lock of the key to be replaced.
ORD. NO. R CSC 0002 00
Master key. This type of key opens all the 45 and 46 series locks.
ORD. NO. R CSC 0001 00



LENGTH = 717 mm DEPTH = 635 mm

# ABINETS SERIES **STANDARD CS**






3

7


Load capacity of the adjustable shelf: 100 kg

Load capacity of the adjustable shelf: 100 kg Load capacity of the retractable shelf: 25 kg\* \*Attention: the load capacity may be increased by 100% if the cabinet already contains a 50 kg load.

Adjust the external length of the power cable by unscrewing the relative cable holder. The dual protection power cable is 3



**KEY** RAL 7000 F. .... .01 RAL 6011 F. .... .02 RAL 5012 F. .... .04 RAL 7035 F. .......08



#### Dimensions mm 717x635x810 h

Complete with: 1 height adjustable shelf, 1 retractable keyboard shelf

	type and number of wired sockets:								
ORD. NO. with 1 fan	D	F	GB	1	CH	IL			
F AS 0801 11 04	5	-	_	-	_	_			
F AS 0801 21 04	2	3	-	-	-	-			
F AS 0801 31 04	2	-	2	-	-	-			
F AS 0801 41 04	2	-	-	3	-	-			
F AS 0801 51 04	2	-	-	-	3	-			
F AS 0801 71 04	2	_	_	_	_	3			

	type and number of wired sockets:									
ORD. NO. with 2 fans	D	F	GB	1	CH	IL				
F AS 0802 11 04	5	_	_	_	_	_				
F AS 0802 21 04	2	3	-	-	-	-				
F AS 0802 31 04	2	-	2	-	-	-				
F AS 0802 41 04	2	_	_	3	_	-				
F AS 0802 51 04	2	-	-	-	3	-				
F AS 0802 71 04	2	_	_	_	_	3				

LENGTH = 717 mm DEPTH = 635 mm



Computer cabinet ORD. NO. F AS 0801 11 08



 RAL 7000 F. ......01
 RAL 6011 F. .....02
 RAL 5012 F. .....04
 RAL 7035 F. .....08
 INFO =

 7
 7
 7
 7
 7
 7
 7
 7
 7
 7
 7
 7
 7
 7
 7
 7
 7
 7
 7
 7
 7
 7
 7
 7
 7
 7
 7
 7
 7
 7
 7
 7
 7
 7
 7
 7
 7
 7
 7
 7
 7
 7
 7
 7
 7
 7
 7
 7
 7
 7
 7
 7
 7
 7
 7
 7
 7
 7
 7
 7
 7
 7
 7
 7
 7
 7
 7
 7
 7
 7
 7
 7
 7
 7
 7
 7
 7
 7
 7
 7
 7
 7
 7
 7
 7
 7
 7
 7
 7
 7
 7
 7
 7
 7
 7
 7
 7



# 1560 mm ШШ 1250

ORD. NO. with 1 fan	type D	e and r F	number GB	of wire I		ets: IL	
F AS 1601 11 04	5	_	_	_	_	_	
F AS 1601 21 04	2	3	_	_	_	_	
F AS 1601 31 04	2	_	2	_	_	_	
F AS 1601 41 04	2	_	_	3	_	_	
F AS 1601 51 04	2	_	_	_	3	_	
F AS 1601 71 04	2	_	_	_	_	3	

	type and number of wired sockets:								
ORD. NO. with 2 fans	D	F	GB	1	CH	IL –			
F AS 1602 11 04	5	-	_	_	_	-			
F AS 1602 21 04	2	3	-	-	-	-			
F AS 1602 31 04	2	-	2	-	-	_			
F AS 1602 41 04	2	-	-	3	_	-			
F AS 1602 51 04	2	-	-	-	3	-			
F AS 1602 71 04	2	-	-	-	-	3			

Dimensions mm 717x635x1560 h complete with: 2 height adjustable shelves, 1 retractable keyboard shelf

Computer cabinet

"Dark light" lamp with three joints ORD. NO. F BL 9980 00 08

ORD. NO. F AS 1601 12 04 with 2 multi-purpose supports ORD. NO. F AS 2250 00 07





Cabinet with writing desk ORD. NO. F AA 0110 00 04


Polyurethane chair ORD. NO. F QZ 2211 00 07



can contain big tower

A175

### LENGTH = 717 mm DEPTH = 635 mm




#### Dim. mm 717x635x1560 h Complete with:

- 2 height adjustable shelves 1 retractable keyboard shelf
- 1 retractable shelf

	type and number of wired sockets:									
ORD. NO. with 1 fan	D	F	GB	1	CH	IL –				
F AS 1601 12 04	5	_	-	_	_	_				
F AS 1601 22 04	2	3	-	-	-	_				
F AS 1601 32 04	2	-	2	-	-	-				
F AS 1601 42 04	2	-	_	3	_	_				
F AS 1601 52 04	2	_	_	_	3	_				
F AS 1601 72 04	2	-	-	-	-	3				

	type and number of wired sockets:								
ORD. NO. with 2 fans	D	F	GB	1	CH	IL			
F AS 1602 12 04	5	_	_	-	_	_	1		
F AS 1602 22 04	2	3	-	-	-	-			
F AS 1602 32 04	2	-	2	-	-	-			
F AS 1602 42 04	2	-	-	3	-	-			
F AS 1602 52 04	2	-	-	-	3	-			
F AS 1602 72 04	2	-	-	_	_	3			





Dim. mm 717x635x1660 h Complete with: 2 height adjustable shelves

1 retractable keyboard shelf

1 retractable shelf

1 pair of 100 mm h base

plinths without facing piece

Facing piece for base plinths



	type and number of wired sockets:								
ORD. NO. with 1 fan	D	F	GB	1	СН	IL			
F AS 1601 14 04	5	_	-	_	-	_			
F AS 1601 24 04	2	3	-	-	-	-			
F AS 1601 34 04	2	-	2	-	-	-			
F AS 1601 44 04	2	_	_	3	_	_			
F AS 1601 54 04	2	_	_	_	3	_			
F AS 1601 74 04	2	_	_	_	_	3			

	type and number of wired sockets:									
ORD. NO. with 2 fans	D	F	GB	1	СН	IL				
F AS 1602 14 04	5	-	_	-	_	_				
F AS 1602 24 04	2	3	-	-	-	-				
F AS 1602 34 04	2	-	2	-	_	_				
F AS 1602 44 04	2	-	-	3	-	-				
F AS 1602 54 04	2	-	-	-	3	-				
F AS 1602 74 04	2	_	_	_	_	3				

RAL 7000 F. .... .01 RAL 6011 F. .... .02 RAL 5012 F. .... .04 RAL 7035 F. .... .08

All indicated

refer to evenly

distributed weights


loads are net and

#### Dim. mm 717x635x1760 h Complete with: 2 height adjustable shelves

- 1 retractable keyboard shelf 1 retractable shelf
- 1 pair of 200 mm h base

plinths without facing piece

**Facing piece for** base plinths 200 mm h



	type and number of wired sockets:										
ORD. NO. with 1 fan	D	F	GB	1	CH	IL					
F AS 1601 15 04	5	-	-	-	-	-					
F AS 1601 25 04	2	3	-	-	-	-					
F AS 1601 35 04	2	-	2	-	-	-					
F AS 1601 45 04	2	-	-	3	_	_					
F AS 1601 55 04	2	-	-	-	3	_					
F AS 1601 75 04	2	-	-	-	-	3					

	type and number of wired sockets:									
ORD. NO. with 2 fans	D	F	GB	1	CH	IL				
F AS 1602 15 04	5	_	_	_	_	_				
F AS 1602 25 04	2	3	-	-	-	-				
F AS 1602 35 04	2	-	2	-	-	-				
F AS 1602 45 04	2	-	-	3	-	-				
F AS 1602 55 04	2	-	-	-	3	-				
F AS 1602 75 04	2	-	-	-	-	3				

#### SUPPLEMENTARY PARTS =

- 2 "HILTI" plugs for concrete floors ≥ to classes B25/RBK250/MPA 25
- N/mm<sup>2</sup> Recommended traction of the plug: 2.9 KN



Plug diameter: Ø 6 mm


2x

ORD. NO. F AG 9204 00 99

LENGTH = 717 mm DEPTH = 635 mm



4 position for the multi-purpose support (2 to the right side and 2 to the left side of the cabinet).





handling with a transpallet



Dim. mm 717x635x1690 h Complete with:

- 2 height adjustable shelves
- 1 retractable keyboard shelf
- 1 retractable shelf
- 2 swivel nylon wheels with brake 2 fixed nylon wheels  $\varnothing$  100 mm



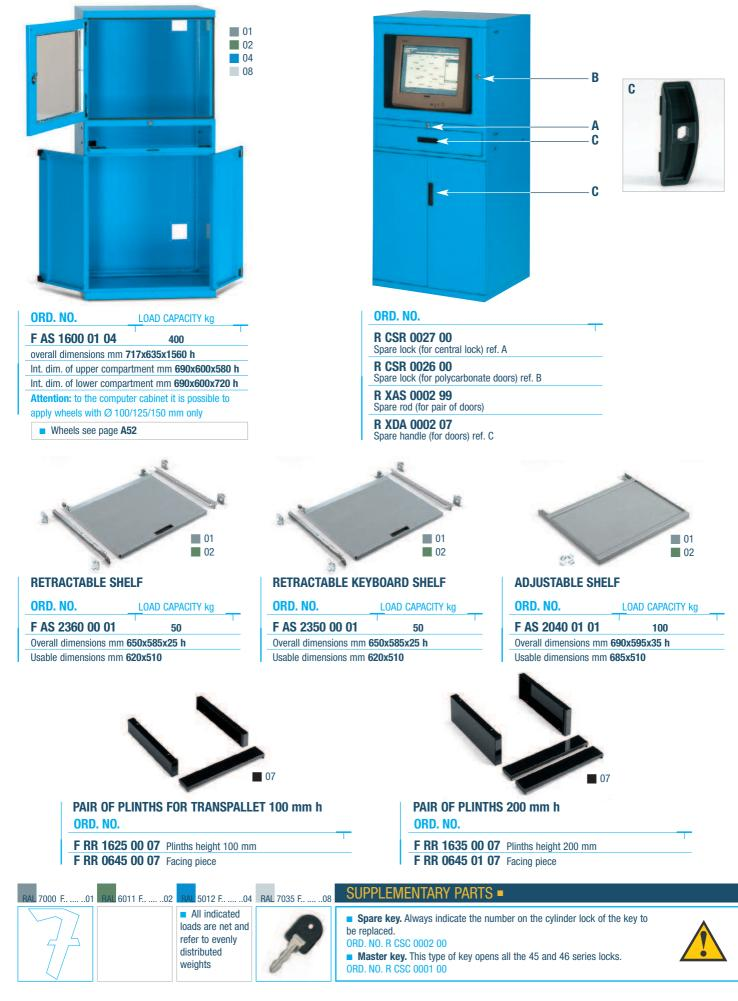
type and number of wired sockets: ORD. NO. with 1 fan D F GB CH IL F AS 1601 13 04 5 \_ F AS 1601 23 04 2 3 F AS 1601 33 04 2 2 F AS 1601 43 04 2 3 F AS 1601 53 04 2 3 F AS 1601 73 04 2 3

	type and number of wired sockets:								
ORD. NO. with 2 fans	D	F	GB	1	CH	IL			
F AS 1602 13 04	5	_	_	_	_	_			
F AS 1602 23 04	2	3	-	-	-	-			
F AS 1602 33 04	2	-	2	-	-	-			
F AS 1602 43 04	2	-	-	3	-	-			
F AS 1602 53 04	2	-	-	-	3	-			
F AS 1602 73 04	2	-	-	-	-	3			



#### LENGTH = 717 mm DEPTH = 635 mm





A179

LENGTH = 717 mm DEPTH = 635 mm



### PROFILE

ORD. NO.

#### C ME 99 018

1000 mm long 4-channel plastic cable duct



#### ORD. NO.

F AG 9300 00 07



GRILLES

ORD. NO.

#### F AS 3210 00 00

External grille complete with dust filter



## FAN

ORD. NO.

#### F AS 3220 00 00

220V wired fan complete with grilles and Schuko plug

#### **ELECTRICAL SYSTEM**



The electrical system (protected by  $IP~30)\,$  is supplied with one 230V 10A circuit breaker, five 220-250V 10A 2P+E sockets and one 220-250V 16A 2P+E heavy-duty plug

	type and number of wired sockets:								
ORD. NO.	D	F	GB	1	CH	IL			
F AS 4100 10 00	5	-	_	_	_				
F AS 4100 20 00	2	3	-	-	-	-			
F AS 4100 30 00	2	_	2	-	-	-			
F AS 4100 40 00	2	-	-	3	-	-			
F AS 4100 50 00	2	-	-	-	3	-			
F AS 4100 70 00	2	-	-	_	-	3			



INFO